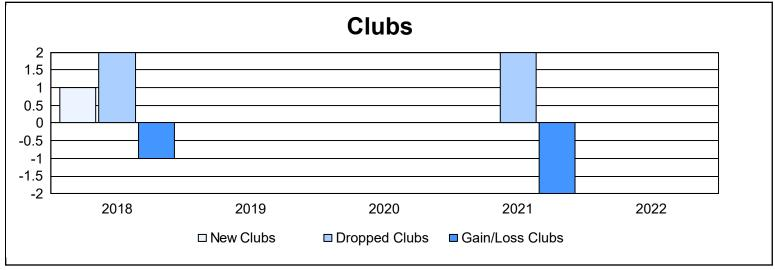
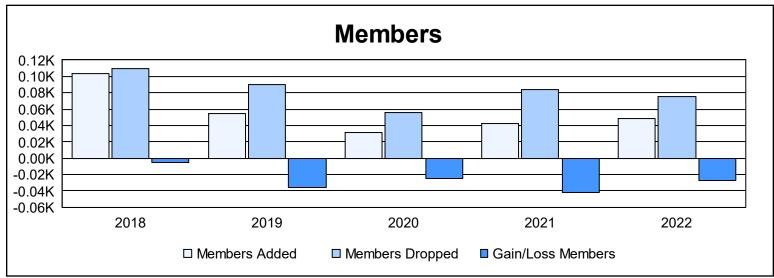
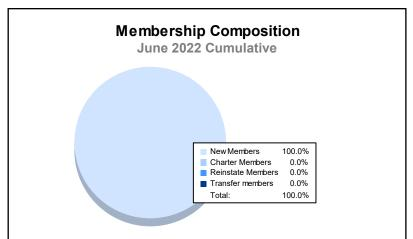
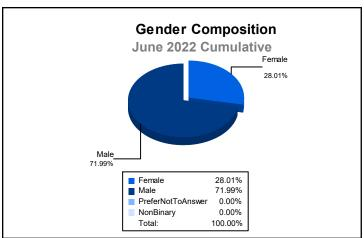
District 38 I As of June 2022 Cumulative

Year	New Clubs	Dropped Clubs	Gain/ Loss Clubs	New Members	Charter Members	Reinstate Members	Transfer Members	Total Member Added	Total Members Dropped	Gain/ Loss Members
2017-2018	1	2	-1	78	21	0	5	104	109	-5
2018-2019	0	0	0	51	2	0	1	54	90	-36
2019-2020	0	0	0	30	0	1	0	31	56	-25
2020-2021	0	2	-2	37	0	1	4	42	84	-42
2021-2022	0	0	0	48	0	0	0	48	75	-27
Average	0	1	-1	49	5	0	2	56	83	-27









MBR0065 Page 2 of 2 10/11/2022 7:46:49AM